EISM Miniature Ethernet Switching Hub



- Plug-and-Play (PnP)
- Miniature size
- 10BASE-T/100BASE-TX compliant
- Shielded RJ-45 connectors
- Auto-negotiated data rate, duplex, and flow control
- Full- or half-duplex operation
- Broadcast storm control

- Built-in uplink provision
- Powered from an unregulated DC power source (10–36 V) or from an AC power source (8–24 V, 47–63 Hz). Power is provided through a quick-disconnect terminal strip.
- Provision for redundant power connections
- LEDs for activity/link/data rate and power
- Easy DIN-rail installation
- Industrial environment EMC compatible
- UL 508 Listed, Industrial Control Equipment
- C-UL Listed, CSA 22.2 No. 14-M91, Industrial Control Equipment
- UL 1604 Listed, CSA Standard C22.2 No. 213-M1987, Non-Incentive Electrical Equipment for use in Class I, Division 2 Hazardous Locations (Groups A, B, C, D)
- CE Mark
- RoHS compliant

PRODUCT OVERVIEW

The EISM5-100T, miniature five-port switch, is designed for small space requirements. This device brings together the benefits of flexibility and increased network performance in a compact, cost-effective approach.

This product meets UL 1604 compliance. It qualifies for use in Class I, Division 2, hazardous locations (Groups A, B, C, D). Class I hazardous locations are those where fire or explosion hazards may exist due to the presence of flammable gases, vapours, or flammable liquids.

This unit is similar in capabilities to its EIS8-100T counterpart. It divides the Ethernet network into as many as five separate collision domains, terminating the collision domain at each port. The EISM5-100T functions as a "bridge" between these various data links to create a larger network diameter than can be achieved with repeating hubs.

Each port automatically negotiates data rate, duplex, and flow control. One port has an extra RJ-45 jack for use as an uplink port — eliminating the need for a crossover cable.

The switch learns the port locations of Ethernet devices by reading complete Ethernet frames and observing source addresses. The switch then creates and maintains a table of source addresses and corresponding port assignments. Throughput is improved by restricting traffic to ports involved in a data exchange—allowing simultaneous packet transfers. Address table aging allows changes to field wiring. Messages to unknown destinations are flooded to all ports — as are broadcast and multicast frames.

Link integrity assures a working device is on the distant end of a segment. Each port LED glows solid if a link exists, flashes to show activity and shows data rate by colour: green for 100 Mbps and yellow for 10 Mbps. One green power LED is provided.

Each unit accepts wide-range, low-voltage AC or DC power and redundant power can be connected.

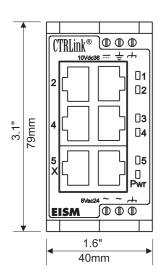
The EISM5-100T mounts on TS-32 or TS-35 DIN-rail for simple installation in control panels.

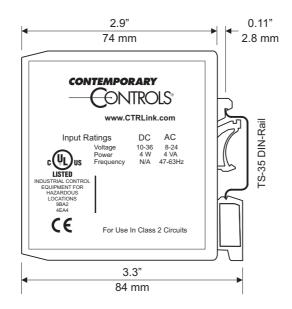


TD011201-0DG Page 1

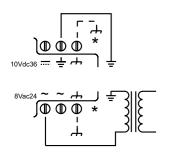


Mechanical

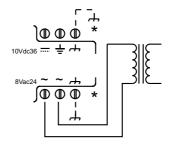




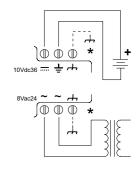
Power Diagrams



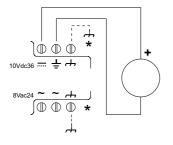
AC Powered (grounded secondary)



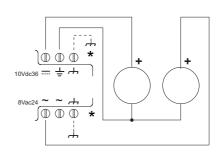
AC Powered (ungrounded secondary)



AC Powered with Battery Backup



DC Powered



Redundant DC Power

* Connecting either or both chassis connections to earth is optional in all applications.

TD011201-0DG Page 2



Specifications

Electrical	DC	AC	
Input voltage	10-36 Volts	8-24 Volts	
Input power (max)	4 W	4 VA	
Input frequency	N/A	47-63 Hz	

Environmental

Operating temperature	0°C to +60°C
Storage temperature	-40°C to +85°C
Relative humidity	10–95% non-condensing
Protection	IP30

Functionality

Functionality		
Standards	IEEE 802.3	
Process type	Store-and-Forward	
Data rate	10/100 Mbps	
Signalling	10BASE-T/100BASE-TX	
Connectors	Shielded RJ-45	
Segment length	100 m (max)	
LED indicators	Port Link:	
	Yellow – 10 Mbps, Green – 100 Mbps	
	Flashing – Green	
	Power – Green	
Flow control	Half-Duplex (Backpressure)	
	Full-Duplex (IEEE 802.3x – PAUSE)	
Aging	200 to 300 seconds	

RJ-45 Pin Assignments

NO TO I III ASSIGNMENTS		
MDI-X1 10BASE-T/100BASE-TX		
RJ-45	Usage	
1	TD+	
2	TD-	
3	RD+	
4	Not Used	
5	Not Used	
6	RD-	
7	Not Used	
8	Not Used	

The EISM implements the crossover function internally allowing straight-through cables to connect to network interface modules. Socket "5X" allows Port 5 to connect to another hub or switch without requiring a crossover cable, in which case the regular Port 5 socket cannot be used.

TD011201-0DG Page 3



Electromagnetic Compatibility			
Standard	Test Method	Description	Test Levels
EN 55024	EN 61000-4-2	Electrostatic Discharge	6 kV contact & 8 kV air
EN 55024	EN 61000-4-3	Radiated Immunity	10 V/m, 80 MHz to 1 GHz
EN 55024	EN 61000-4-4	Fast Transient Burst	1 kV clamp & 2 kV direct
EN 55024	EN 61000-4-5	Voltage Surge	1 kV L-L & 2 kV L-Earth
EN 55024	EN 61000-4-6	Conducted Immunity	10 Volts (rms)
EN 55024	EN 61000-4-11	Voltage Dips & Interruptions	1 Line Cycle, 1 to 5 s @ 100% dip
EN 55022	CISPR 22	Radiated Emissions	Class A
EN 55022	CISPR 22	Conducted Emissions	Class B
CFR 47, Part 15	ANSI C63.4	Radiated Emissions	Class A

Ordering Information

Copper Only	
Model	Description
EISM5-100T	Five-port 10BASE-T/100BASE-TX miniature switch
	· · · · · · · · · · · · · · · · · · ·

Accessories

Model	Description
AI-XFMR	Wall-mount plug-in transformer, 120 VAC input/24 VAC output (nominal values)
AI-XFMR-E	Wall-mount plug-in transformer, 230 VAC input/24 VAC output (nominal values)

Contemporary Controls, ARC Control, ARC DETECT, EXTEND-A-BUS and CTRLink are registered trademarks or trademarks of Contemporary Control Systems, Inc. Specifications are subject to change without notice. Other product names may be trademarks or registered trademarks of their respective companies.

© Copyright 2007 Contemporary Control Systems, Inc.



Contemporary Control Systems, Inc. 2431 Curtiss Street Downers Grove, Illinois 60515 USA

Telephone (630) 963-7070 Fax (630) 963-0109